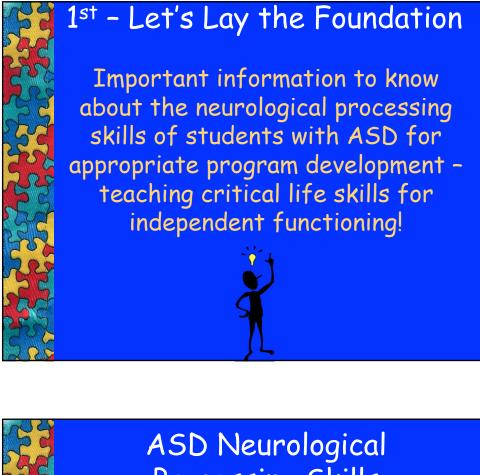
Fi

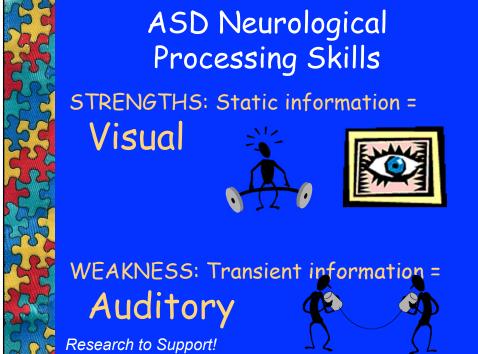
It's All About Independent Functioning! Practical Strategies that Foster Independence for Students with Autism Spectrum Disorder

Susan K. Lewis Stokes, M.A., CCC-SLP Educational Autism Consultant <u>sstokes.autismconsult@gmail.com</u> www.susanlewisstokes.com



http://kansastasn.pbworks.com







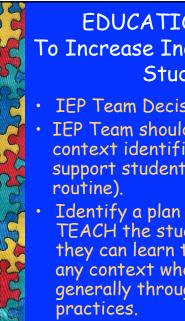


- Increase independent functioning skills
- Decrease dependence on adults



1:1 Adult Support Concerns...

- 1:1 support person's role is generally not clearly defined, often creating prompt dependency for students with ASD, due to their gestalt learning style.
- Miss Lowie "I thought it was my job to sit next to Alex. If I wasn't sitting directly next to him, I was worried that others would think I was not doing my job"



EDUCATIONAL TEAM GOALS! To Increase Independent Functioning for Students with ASD

IEP Team Decision!

IEP Team should define a "purpose" for each context identified for 1:1 adult support (e.g., support student for arrival/departure

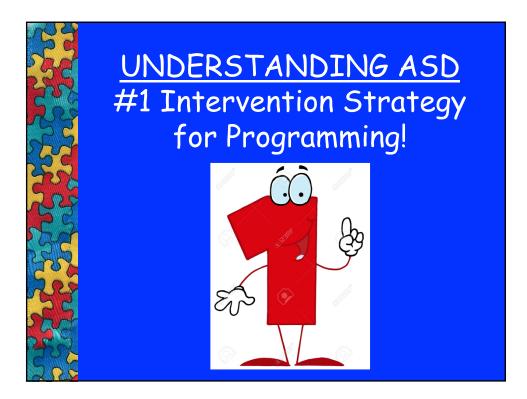
Identify a plan for the 1:1 support person to TEACH the student with ASD skills so that they can learn to function independently in any context where support is identified generally through the use of evidence-based

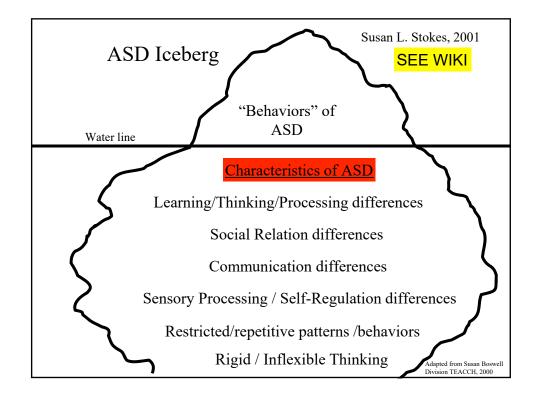


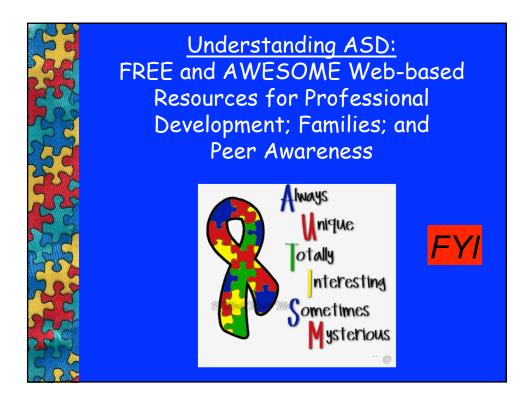
- To teach students with ASD skills and how to use various evidence-based practice supports so that they can function independently!
- Decrease direct 1:1 adult support with increased use of EBP supports designed to increase student independent functioning.

To work themselves out of a job! for THAT student!











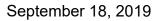


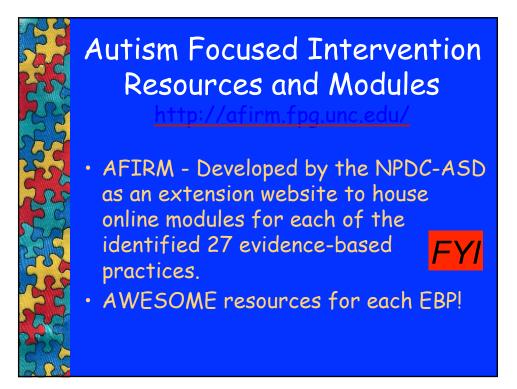




Research and development project funded by US Department of Education that focuses on developing, adapting, and studying a comprehensive school-based and community-based education program for high school students with ASD. AWESOME resource for supporting high

school students with ASD



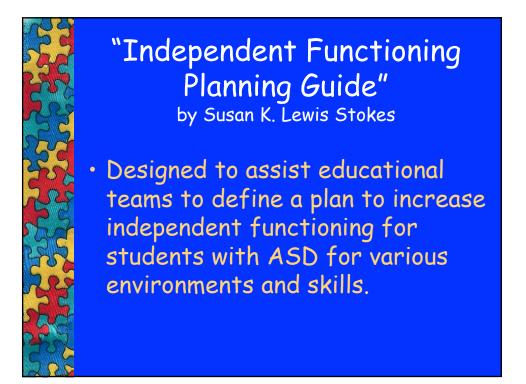




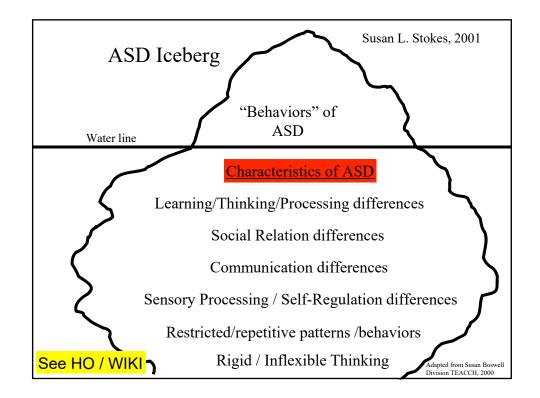
Modules that provide instructional information and professional development for anyone who supports a person with ASD. Each module provides instructional videos, examples, case studies, glossary, pre/post assessments, and much more.

Topics include identification and assessment – recognizing ASD; infants and toddlers with ASD; and instructional strategies at home, school, workplace and community.

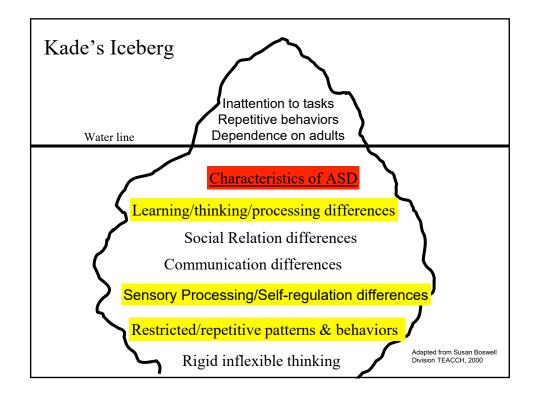
45 instructional modules available



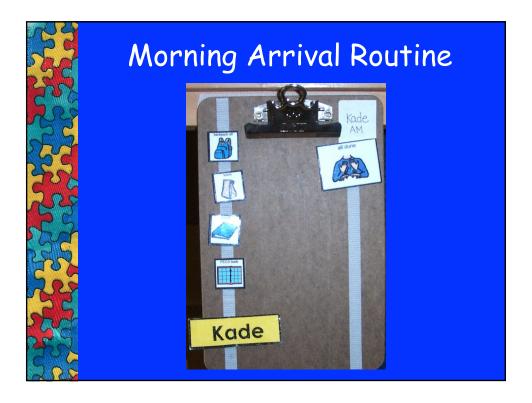
Student: Independent	Behaviors	Characteristics	Date: EBP Strategies to Increase	Implementation
Target Skill(s)	(Iceberg Tip)	Of ASD (under waterline)	Independent Functioning	Plan
				 e HO / W



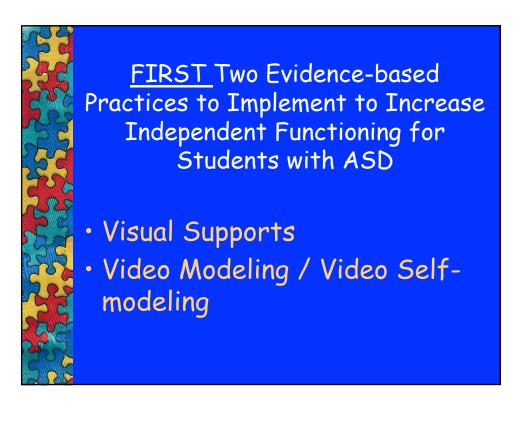
- Case Study: Kade 5 year old, preverbal child identified with autistic disorder.
- Challenges: Engages in numerous repetitive, perseverative behaviors, resulting in decreased focused attention to tasks, decreased understanding of task expectations and limited independent functioning for most tasks and activities. Required a high level of 1:1 adult support to attend to and complete tasks.







Student: Kade			Date: 2/14/19	
Independent Target Skill(s)	Behaviors (Iceberg Tip)	Characteristics Of ASD (under waterline)	EBP Strategies to Increase Independent Functioning	Implementation Plan
Complete AM/PM routines	Repetitive Behaviors Decreased focused attention Dependent upon adults for task completion	Attention - Learning/thin king/processi ng differences Sensory processing differences Restricted, repetitive, perseverative behaviors Prompt	Visual Supports: AM/PM Routine visual strategy	SLP will make AM/PN visual support Spec Ed teacher / paras will instruct Kade in how to use - starting with H-O-H prompts and gradually fading





Visual Boundaries/Structure: How to visually and physically structure the environment to decrease stimulation and increase understanding Visual Schedules: Increases understanding for

visual Schedules: Increases understanding to schedule expectations

Visual Cues: Increases understanding for directions, task / activity expectations, etc.


Low Tech to High Tech!

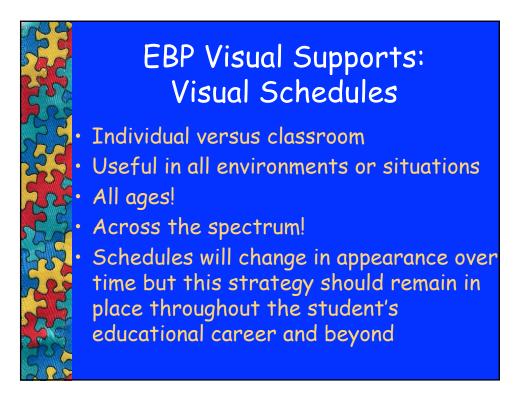


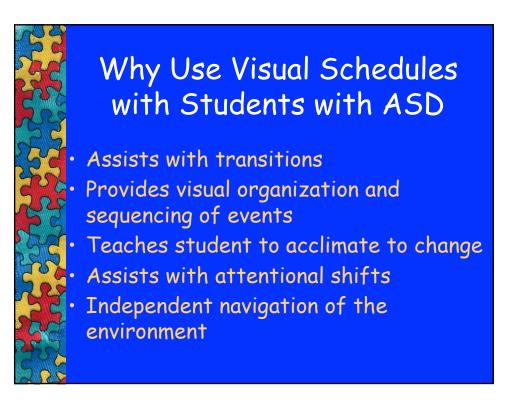






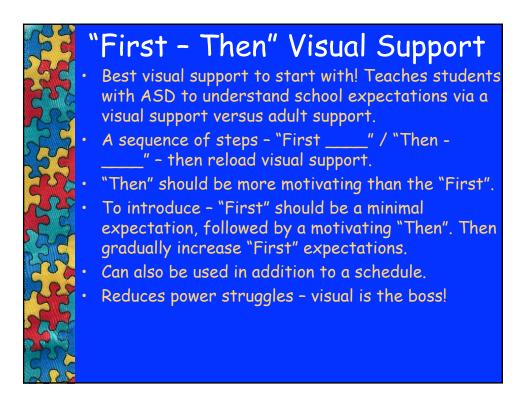









DATE: Septem Class	ber 25, 2007 Things to Remember	Assignments	Materials	Initials
Hour 1 Chemistry	-Share lab materials with partner -No blurting -Keep volume down (2 or 3 on scale)	Section 3.2 review 13-22 Use pages 62-67 for this assignment	Chemistry book Chemistry notebook	
Hour 2 Algebra	-Put personal book away -Get right to work on board problems -Keep volume down (2 or 3)	Page 47 p roblems 2-24 even	Algebra book Algebra notebook	
Hour 3 US History	-Come in…sit down…get out assignment or notebook -Raise hand and wait for Mr. D to call on you before speaking -DO NOT do homework or read in class →listen and try to take notes	Complete packet 4 o n Civil War Use pages 73-91 (Chapter 3) to complete this assignment	US History book US History notebook	
Hour 4 Study Hall	-Get right to work – follow homework checklist -Put personal book away -Keep volume down (2 or 3) -NO ARGUING!	Chemistry Algebra US History		
Hour 5 PE	-THINK before you act -Silly behavior is not appropriate -Follow directions -DO NOT TAKE YOUR BOOK!	None		

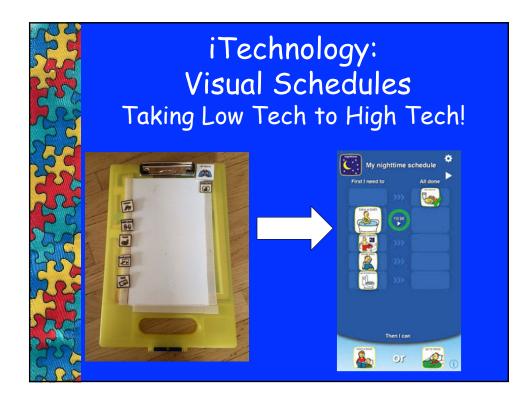




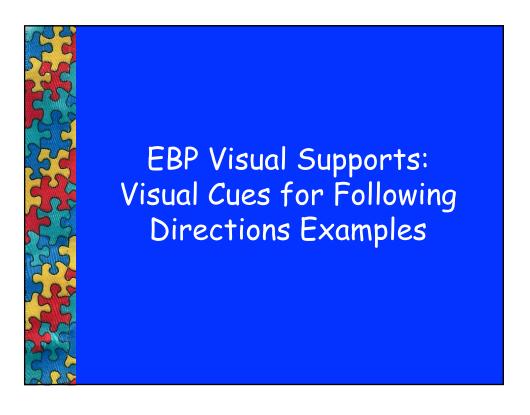


23			
	First	Then	
	journal	break	

First	Then	
English Page 37 Answer questions 1 - 5 Partner practice	iPad 5 minutes	







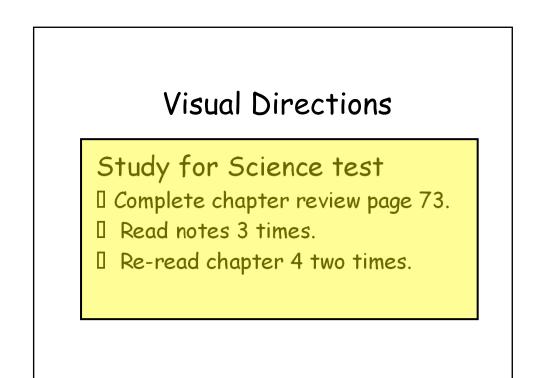


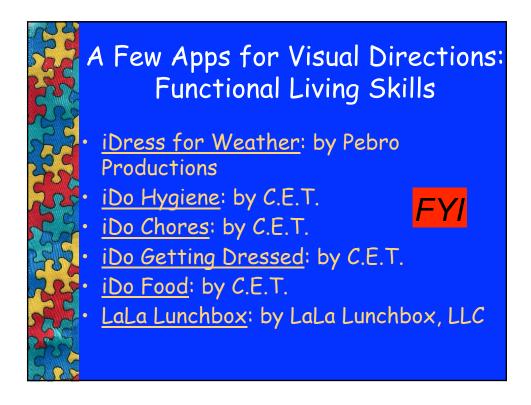


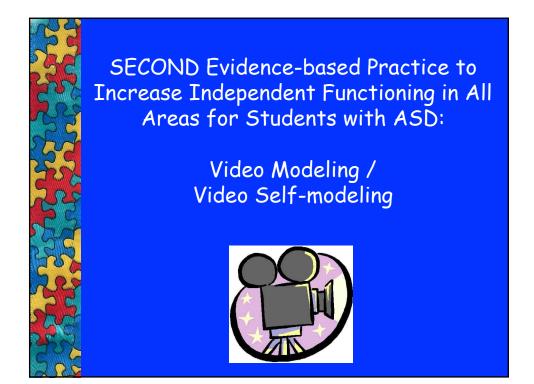
States States

Kade











Video-Modeling / VSM Individualized: Make your own 1 - 2 minute videos to teach various skills and increase understanding, attention, and independent functioning. Any skills can be taught via VM / VSM Self-help skills Fine / gross motor skills Transitions (e.g., getting on / off the bus; going to the library) Social skills Communication









The puzzle is incomplete, but I do not fit. My edges are rough, my curves don't match the indentations, my colors are muted (compared to the other pieces), and my "picture" is not quite right. The puzzle is incomplete. But how do I fit? I have searched for other pieces only to find them illfitting.

Until...

One day, the puzzle-solver found me and smoothed my edges, enhanced my colors, rounded my curves, and put my "picture" into focus. I still don't fit every piece, but each day more and more come together for me. I may never fit every puzzle, but thanks to you, I have found my place in many.

May we all be "puzzle-solvers"

Author: unknown ASA 2003

Tri-State Autism Spectrum Disorder Webinar Series



This material was developed under a grant from the Colorado Department of Education. The content does not necessarily represent the policy of the U.S. Department of Education, and you should not assume endorsement by the Federal Government.

The content of this material was developed under an agreement from the Federal Department of Education to the Kansas Department of Education. However, those contents do not necessarily represent the policy of the Department of Education, and you should not assume endorsement by the Kansas Department of Education or the Federal Government.

The contents of this power point presentation were developed under a grant from the Nebraska Department of Education, IDEA parts B and C from the U.S. Department of Education. However, this content does not necessarily represent the policy of the U.S. Department of Education and you should not assume endorsement by the Federal Government.

Tri-State Webinar Series